

November 15, 2019

Carrie Curie & Etta Thornburg

Analytics: MacGyvering the Box



Agenda

- Basic Adapting Out of the Box Analyses
- Creating a Basic Analysis
- Data Awareness Reminders
- Helpful Tools



Basic Adapting Out of the Box Analyses



Analytics - Tips

- Add a sub-folder in your institutional folder to hold the analyses we will create
- If more than one person from your institution is participating in today's training, determine a naming convention (e.g. initials or name to start each saved analysis name)-or save your drafts in your individual folder, not the institutional folder
- Alma and Primo Analytics are separate-choose the one you want to go to from Alma

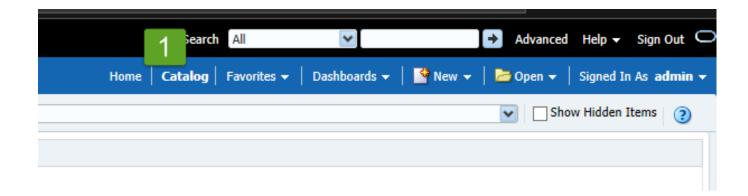


Customizing - "Physical Inventory Count"

Found in Shared folders > Alma > Inventory > Reports subfolder

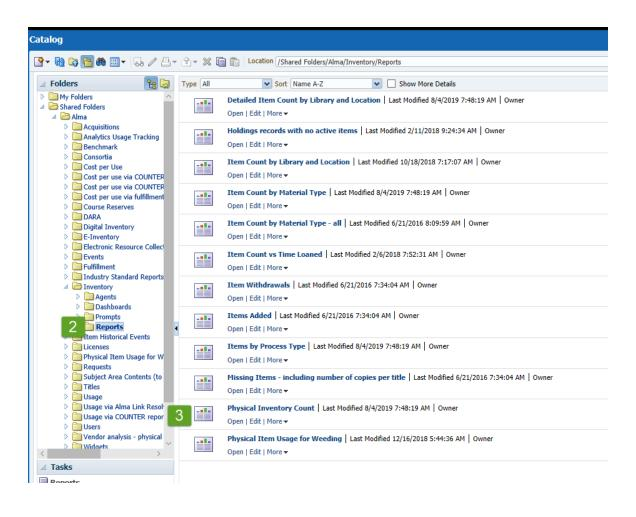


Opening the Catalog



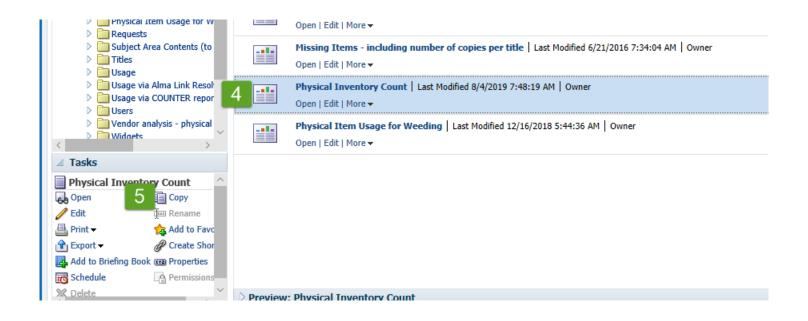


Navigate to the Shared Folders > Alma > Inventory > Reports Subfolder and Find the "Physical Inventory Count" Analysis



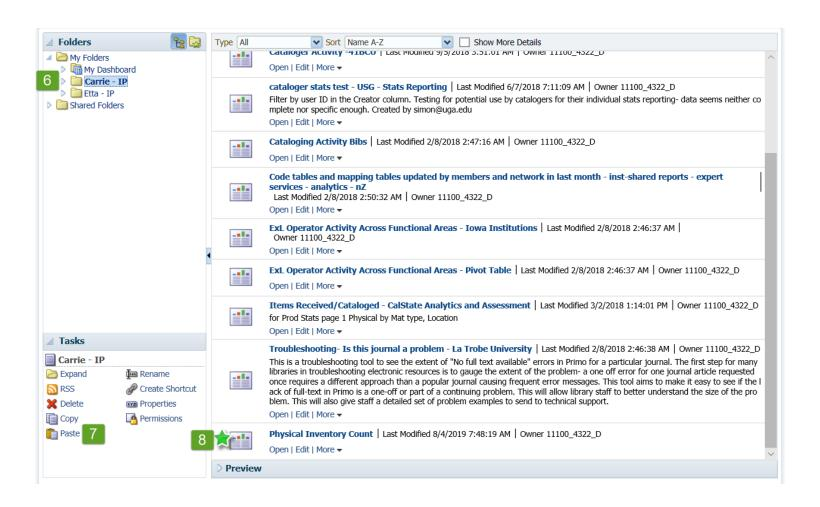


Select and Copy the Analysis





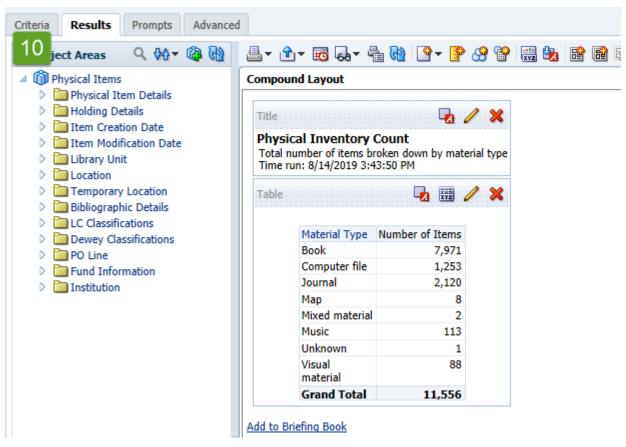
Navigate to Your Working Folder and Paste the Analysis





Begin Editing

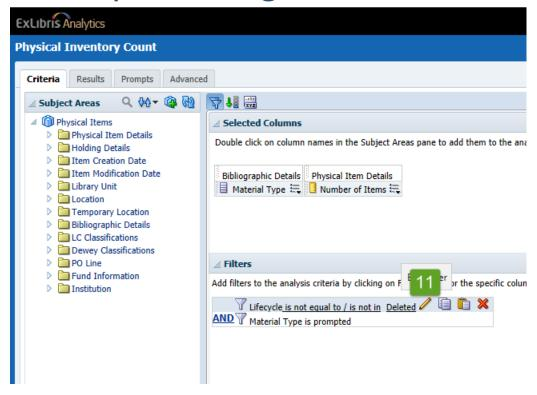


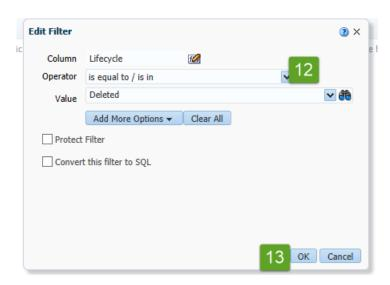




Filter Columns

Lifecycle: change to deleted







Filter Columns

Lifecycle filter change updates Results to show deleted items







Filter Columns

Lifecycle: change back to not deleted items



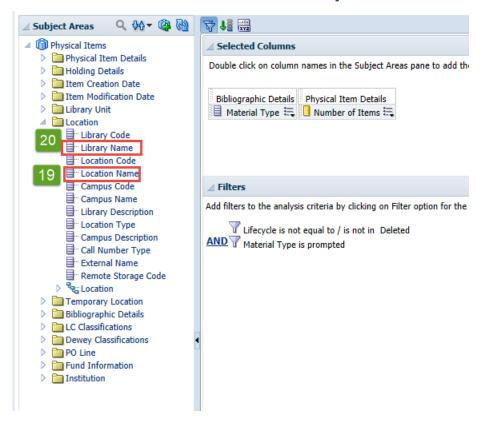


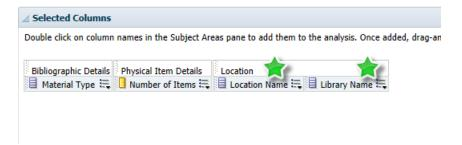




Add Columns

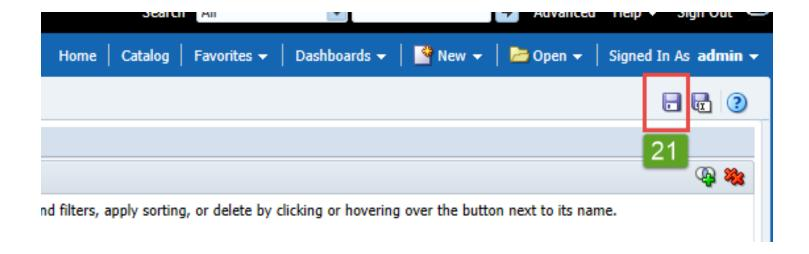
Location and Library







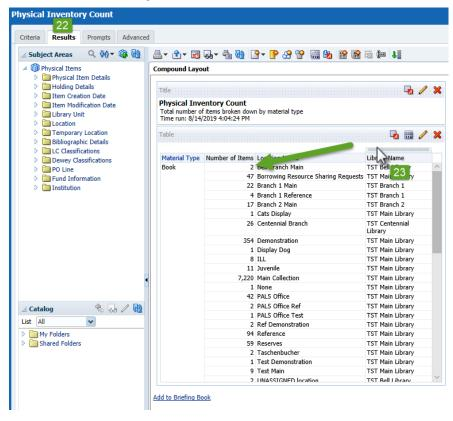
Save Your Analysis!

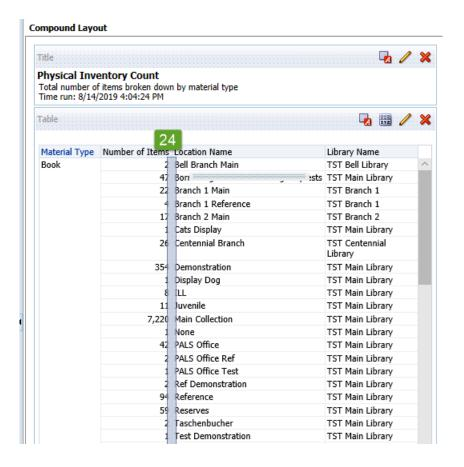




Moving a Column in the View Screen

Library to before Location







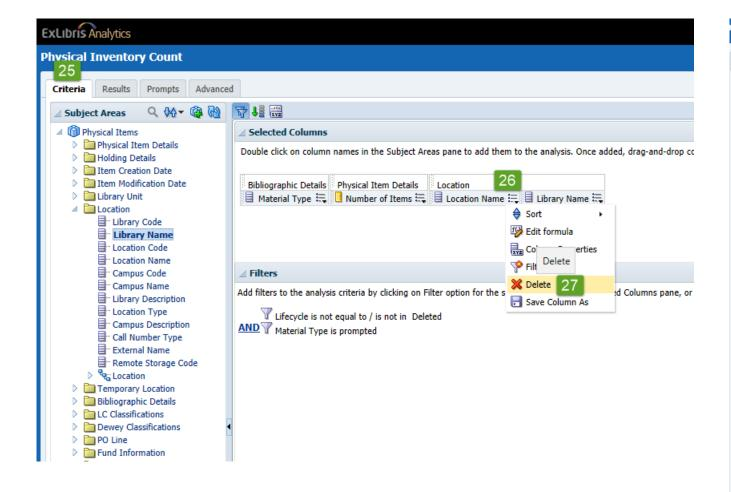
Moving a Column in the View Screen

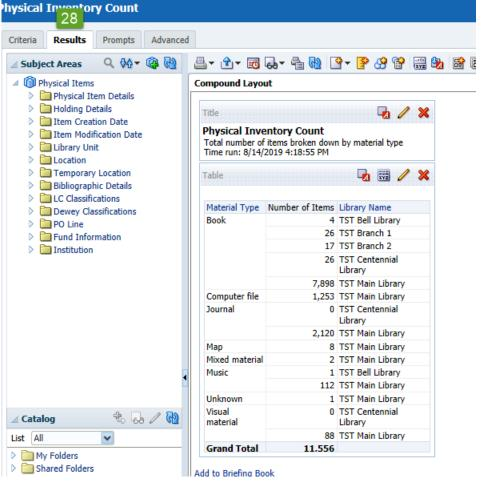
The results of dragging Library to before Location

| able | | | □ □ □ | 9 |
|---------------|-----------------|---------------------------|-------------------------------------|---|
| Material Type | Number of Items | Library Name | Location Name | |
| Book | 2 | TST Bell Library | Bell Branch Main | 1 |
| | 2 | | UNASSIGNED location | |
| | 22 | TST Branch 1 | Branch 1 Main | |
| | 4 | | Branch 1 Reference | |
| | 17 | TST Branch 2 | Branch 2 Main | |
| | 26 | TST Centennial Library | Centennial Branch | |
| | 47 | | Borrowing Resource Sharing Requests | |
| | 1 | | Cats Display | |
| | 354 | | Demonstration | ı |
| | 1 | | Display Dog | |
| | 8 | | ILL | |
| | 11 | | Juvenile | |
| | 7,220 | | Main Collection | |
| | 1 | | None | |
| | 42 | | PALS Office | |
| | 2 | | PALS Office Ref | |
| | 1 | | PALS Office Test | |
| | 2 | | Ref Demonstration | |
| | 94 | | Reference | |
| | 59 | | Reserves | |
| | 2 | | Taschenbucher | |
| | 1 | | Test Demonstration | |
| | q | | Test Main | |



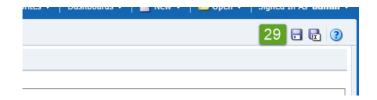
Delete a column







Save Your Analysis!







Creating a Basic Analysis

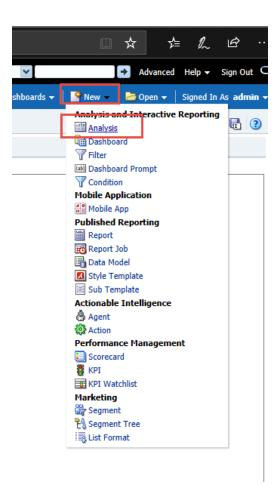


Getting Started with a New Analysis

 Start with a basic user report showing notes, then convert it to count users with specific notes

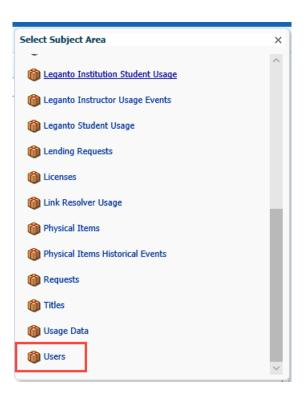


Creating a New Analysis





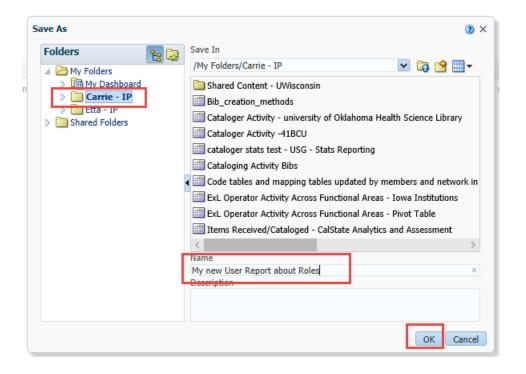
Selecting a Subject Area





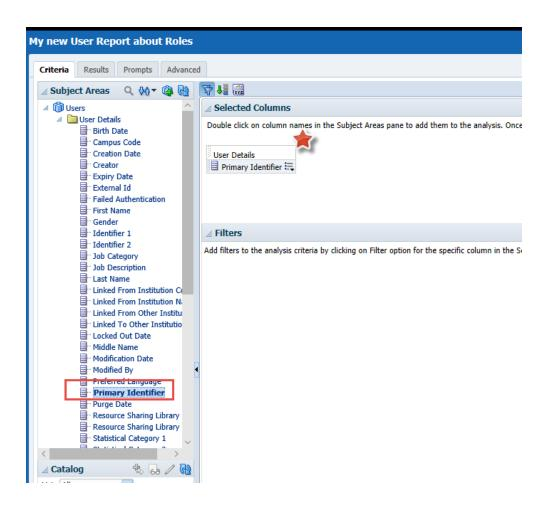
Save Your Analysis!





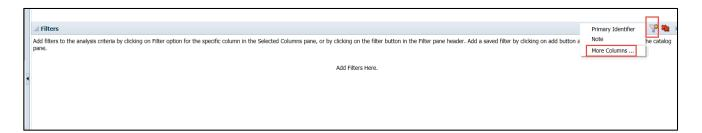


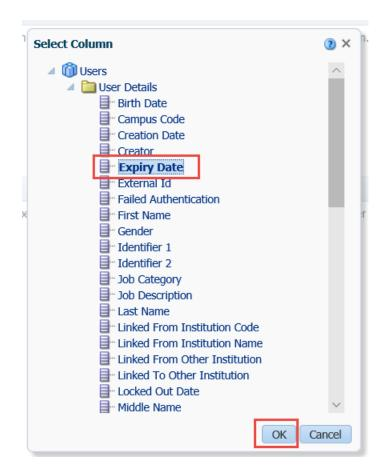
Adding Columns to Analyses





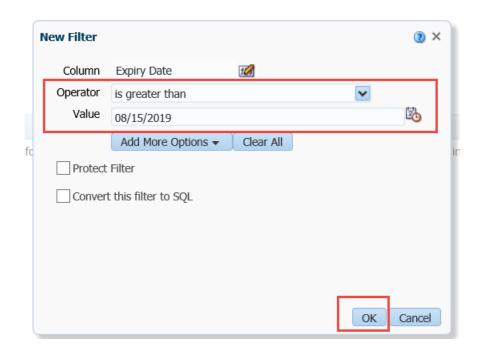
Add a Filter





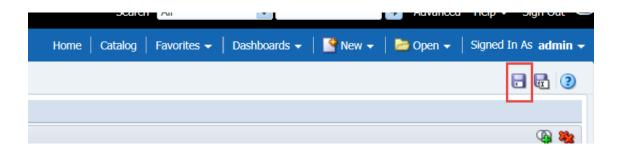


Adding the filter operator and value



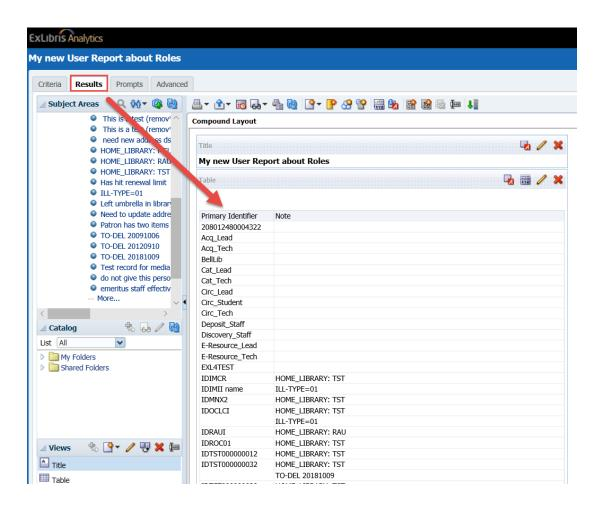


Save Your Analysis!



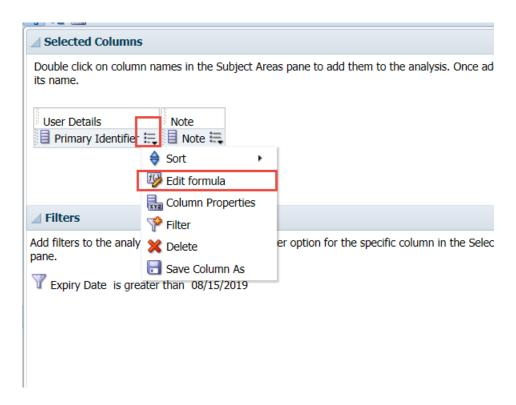


View the Results



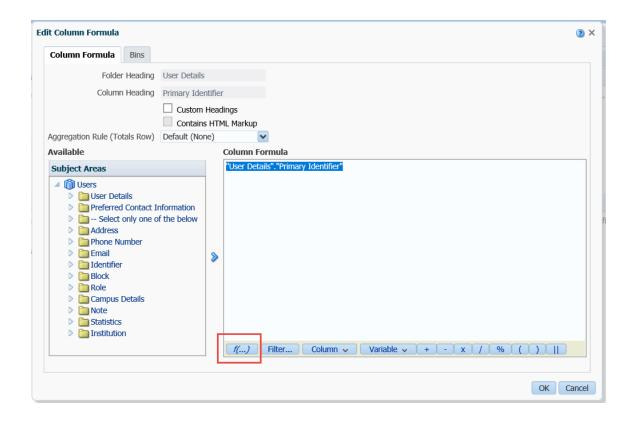


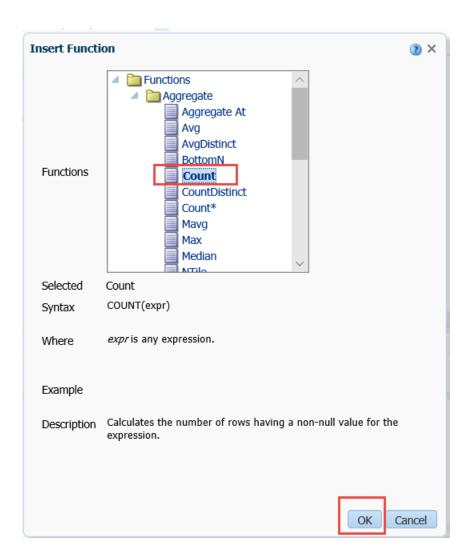
Change Attribute to Measure for User ID Column





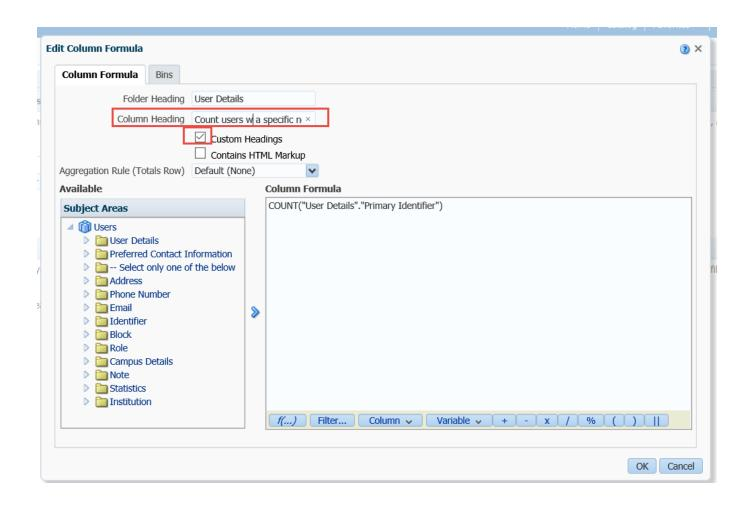
Insert Function "COUNT"





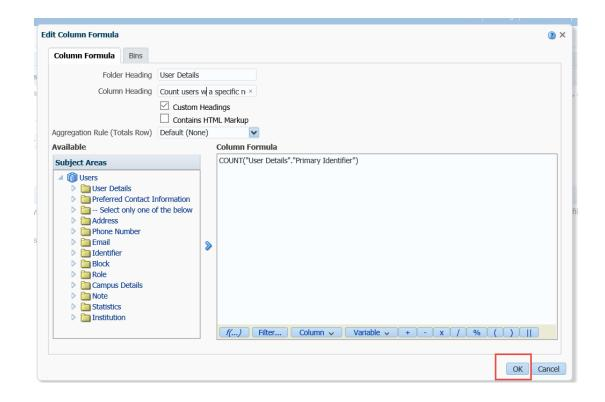


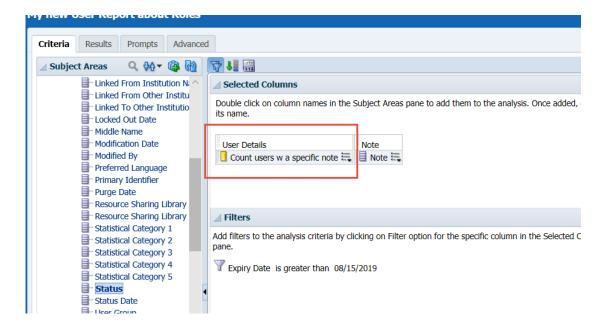
Tidy Up the Column Heading





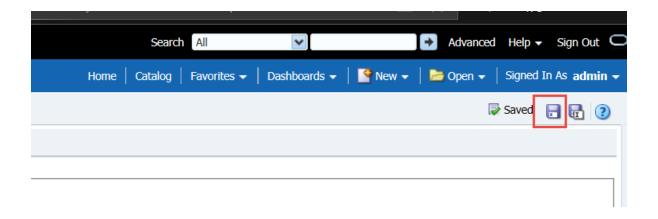
Edit the Formula and Insert Function





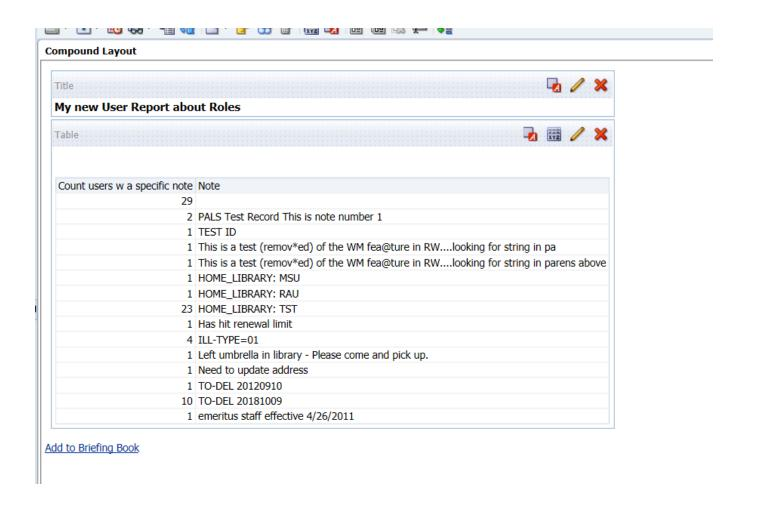


Save Your Analysis!





View Your Analysis!





Data Awareness Reminders



Data Awareness

Data is there to help us make decisions, and data awareness helps us select data that provides accurate answers to our questions.



Data Awareness

Looking at Alma Analytics for making decisions starts with the data need. Here are some questions to consider:

- What topic or subject area you are interested in?
- What are you trying to figure out?
- What is the timeframe of what you're trying to count?



What: What issues or questions do you require information about?



Why: What are your objectives and expectations?



- Who: Who requires this information?
- Analytics Objects can be shared by an Analytics Administrator to specific individuals or groups (as defined by staff roles), and do not need to be shared with all staff users



- When: When is this information required?
- How often do you need to look at analytics?
 - Most reports are updated daily
 - How often do you need to check statistics? Monthly? Quarterly?
 - How often are you reporting on library activities to someone else?



 Where: Where does this data need to ultimately go? Is this information you are using to just monitor things or is this statistical information you are retaining?



Helpful Tools



Analytics Cheat Sheet

Answer 4214: https://pals.custhelp.com/app/answers/detail/a id/4214



Alma Analytics Documentation

- https://knowledge.exlibrisgroup.com/Alma/Product Documentation/010Alma Online Help (Englis h)/080Analytics
- https://knowledge.exlibrisgroup.com/Alma/Training/Extended Training/Alma Analytics
- https://knowledge.exlibrisgroup.com/Alma/Training/Extended Training/Presentations and Documents Analytics
- https://knowledge.exlibrisgroup.com/Cross Product/Conferences and Seminars/Technical Seminar /0402018 Technical Seminar
- https://knowledge.exlibrisgroup.com/Alma/Training/Extended Training/Presentations and Documents APIs
- Primo Analytics
- https://knowledge.exlibrisgroup.com/Primo/Product Documentation/Analytics/050Common Primo Analytics Procedures
- https://knowledge.exlibrisgroup.com/Primo/Product Documentation/Analytics/040Subject Areas



Alma Analytics Recordings

- Sharai Perkes "Introduction to Alma Analytics" webinar
 - Streaming recording link:
 https://proquestmeetings.webex.com/proquestmeetings/ldr.php?RCID=d380c2e
 673aca66aaef7349b676b4639
 - Download recording link: https://proquestmeetings.webex.com/proquestmeetings/lsr.php?RCID=9cb4097
 afbcaac9a18f5deb2f6124488



Upcoming Presentations & Other Important Dates

Spring 2020 - Tentative

- Changing the Recipe
- Spreading the Word
- Data Potluck
- SQL

Spring/Summer 2020

- Ex Libris Knowledge Days
- ELUNA







Minnesota State University, Mankato 3022 Memorial Library Mankato, MN 56001

> 507-389-2000 877-466-5465

https://www.mnpals.org